Saltfork Craftsmen Artist-Blacksmith Association

March 2007

Happy Saint Patrick's Day



Poz tongs made by Bill and Diana Davis

Saltfork Craftsmen Artist-Blacksmith Association Officers and Directors

President: Jim Carothers 9501 Frontier, Perry Ok. 73077 frontiershop@wildblue.net	580-336-9213							
Vice-President: Gerald Franklin Rt. 3 Box 239J, Duncan, Ok 73533 <u>franklin@gci-wireless.net</u>	580-467-8667							
Sec-Treas. Mike George 1227 4 th St. Alva, Ok. 73717 <u>mike-marideth@sbcglobal.net</u>	580-327-5235							
Director: JC Banks 16007 S. CR 206 Altus, Ok. 73521 jc.banks@okstate.edu	580-482-3209							
Director: Curtis Allen 34400 S. 610 Rd. Grove, Ok.74344 prairieiron@gcinet.net	918-786-7537							
Director: Bill Kendall 1756 E. 59 th St Tulsa Ok. 74105 <u>wwkendall@aol.com</u>	918-742-7836							
Director: Richard Dyer 1119 S Birmingham Pl. Tulsa, Ok. 74 irondyer@aol.com	918-582-5065 104							
Assignments:								

Editor: Diana Davis 580-549-6824 23966 NE Wolf Rd Fletcher, Ok 73541 Lazyassforge@tds.net

Librarian/Education: Gerald Franklin 580-252-6002 Rt 3 Box 239J Duncan, Ok 73533 <u>franklin@gci-wireless.net</u> cell phone 580-467-8667

Events coordinator: Bill Davis Lazyassforge@tds.net

580-549-6824

The Saltfork Craftsmen Artist-Blacksmith Association, a non-profit organization of amateur and professional artist and craftsmen, publishes this newsletter monthly. Our purposes are the sharing of knowledge, education and to promote a more general appreciation of the fine craftsmanship everywhere. We are a chapter of the Artist-Blacksmith Association of North America.

Material from this newsletter may be freely copied without permission for non-profit purposes. Please credit the author and this publication.

Trading Post

For Sale: ³ / ₄ " round bar of 5160 (\$3.30 per foot plus shipping) ³ / ₄ " and 1" round bar of 52100 (\$6.00 and \$9.45 per foot plus shipping) Contact Ray Kirk, <u>ray@rakerknives.com</u> or 1-918-456-1519
Army surplus round nosed pliers that make good scroll pliers for small items. They are 6" long \$5.00 each plus shipping. I also tie broomcorn brooms on your handle or mine. \$15.00 plus shipping. Contact Diana Davis, <u>lazyassforge@tds.net</u> or 1-580-549- 6824
Hand Pump Rivet Forge all there but needs work \$300.00, Contact Bill Kendall 918-691-2173 or Jeff Kendall 918-607-8495 <u>bill@ttownmetalmen.com</u> <u>jeff@ttownmetalmen.com</u> More information and pictures are posted on the Saltfork Website "Tailgate" Section
Rebuilt Little Giant Trip Hammers! Better than New! 25#-\$3495; 50#-\$4595;Misc. leg vices and hand cranked and electric blowers. Contact Mike George at 1-580-327-5235 or <u>Mike-</u> <u>marideth@sbcglobal.net</u> Hossfeld Universal Bender Model #2, with Precision Hydraulic Power Attachment. All instruction manuals & Catalogs. Numerous dies \$1300.00 Contact Mike Boos, <u>mlpbboos@cox.net</u> or918-357-1043
Wanted: Advertising Coal Hammers, Contact Mike George

Advertising Coal Hammers, Contact Mike George at 1-580-327-5235or o <u>Mike-</u> Marideth@sbcglobal.net

<u>Mandeline sbegiobalinet</u>

Send your ads to Diana Davis, 23966 NE Wolf Rd. Fletcher, Okla. 73541 or email them to <u>lazyassforge@tds.net</u> Saltfork Craftsmen Artist-Blacksmith Association Membership Application April 2007 thru March 2008

Please accept my application	Date:
First Name	Last Name
Married? Yes No	Spouses Name
Address	
City	State ZIP
Home Phone ()	Work Phone ()
E-Mail	ABANA Member? Yes No
Signed Return to: Saltfork Craftsmer	n, 1227 Fourth St. Alva, Ok 73717
ABANA	6.0x0
City:	- : Phone:
State: Zig/PC: Country :	Eax:
Type of Membership 🗆 New Member	
MEMBERS	THIP APPLICATION

Club Coal

Saltfork Craftsmen have Arkansas coal for sale. The coal is \$95/ton to members and \$145/ton to non-members.

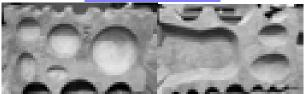
Bring your own containers. Contact Tom Nelson at 1-580-862-7691 to make arrangements to pick up a load. **DO NOT CALL AFTER 9 P.M.** If you make arrangement well in advance, Tom can load your truck or trailer with his skid steer loader. Otherwise you will need to bring a shovel. The coal can be weighed out at the Douglas Coop Elevator scales. The coal is in large chunks; bring something to break up the coal into manageable size pieces.

S/C Region coal location: Coal is in 1-2" size pieces. Bring your own container. The coal is at Max Scrudder's place in Mountain View. Contact Max for load out instructions.

Cost for this coal is .06/pound or \$120.00/ton. NO SALES to non-members.

Max Scrudder can be contacted at (405) 226-9951

Saltfork Craftsmen Swage Blocks \$95.00 each plus shipping. SCABA members can purchase <u>one</u> block for a special members price of \$75.00 Contact Mike George at 1-580-327-5235 or <u>mike-</u> <u>marideth@sbcglobal.net</u> or Bill Kendall at 1-918-742-7836 or <u>wwkendall@aol.com</u>



Bill and Diana Davis have a few blocks available for those in the S/C region.

Library List

~
Title
SCABA Conf - 2002 - Bill Bastas
A Traditional Suite: Sword Making, Set Hammer
A Water Powered Smithy
ABANA Comes of Age - 1994 NOMM Exhibit
ABANA Comes of Age - 1994 NOMM Exhibit
Basic Blacksmithing - Hershel House (Part 1)
Basic Blacksmithing - Hershel House (Part 2)
Basic Blacksmithing - Hershel House (Part 3)
Forge Welding - Bob Patrick
SCABA Conf - 1997 - Frank Turley (Tools)
Hammerman in Williamsburg
Jerry Darnell - 18th Century Lighting (Part 1)
Jerry Darnell - 18th Century Lighting (Part 2)
Jerry Darnell - 18th Century Lighting (Part 3)
Jerry Darnell - 18th Century Hdw - Latches

Jerry Darnell - 18th Century Hdw - Hinges
Jerry Darnell - 18th Century Hdw - Pintles
SCABA Conf - 2001 - Jim & Kathleen Poor
Jim Hrisoulas - Damascus Pt 1
Jim Hrisoulas - Damascus Pt 2
Omey's 2002 - Kendall & Dyer - Table
SCABA Conf - 1998 - D. Steigler - Baskets
SCABA Conf - 1998 - R. Gunter - Hammers
SCABA Conf - 1998 - D. Steigler – Iris & Finishes
SCABA Conf - 1998 - R. Gunter - Hollow Forging
SCABA Conf - 1998 - D. Steigler - Repousse'
SCABA Conf - 1998 - R. Gunter - Scrolls
Samuel Yellin's Legacy
Omey's - 1997 - Ted Sawyer
Omey's - 1997
The Loveless Legend
Tom Smith at Hartdner, KS
Yellin Foundation & Manfred Bredohl
Allen Rogers - Projects
Forge & Anvil - Various Episodes
Unknown Conference - Unknown Smiths
Broom Making for the Blacksmith
Elmer Roush: Colonial American Hdw & Fixtures
European Masters & The Woodwright's Shop
ABANA Gallery Exhibit - 1992
Doug Merkel: Misc Projects
Doug Merkel: Nail Header
Doug Merkel: Sawtooth Trammel
Doug Merkel: Tomahawk & Misc
Doug Merkel: Hammers
Blacksmith's Journal Techniques – 1
Blacksmith's Journal Techniques – 2
Bill Epps – Tongs
Bill Epps – Animal Heads
Bill Epps – Animal Heads
Bill Epps – Birds & Bugs
Bill Epps – Leaves & Flowers
(RD1) 1990 Metal Madness
(RD2) Ivan Bailey & Paul Hubler
(RD9) 1992 BAM Ozark Conference
(RD69) 2002 UMBA Conference
(RD79) 2003 UMBA Conference
Knifemaking With William White
(RD 82) Wagon Wheel, Marble Inlay, Strikers
National Museum of Horse Shoeing Tools
SCABA Conf - 2004 – Don MacKay
SCABA Conf - 2004 – Bob Patrick
SCABA Conf - 2005 – Peter Happny
SCABA Conf - 2005 – Brian Gilbert
SCABA Conf - 2006 – Tal Harris
SCABA Conf - 2006 – Ed & Brian Brazeal
SCABA South Central Meetings - 2004
Ŭ

Meeting schedule March

NE Regional meeting (March 10, 2007) meeting will be hosted by Dan Cowart. As for the trade item, I would rather make something at the meeting for the toolbox. Bring forges or share with those that do bring them. I have 2 and one can be worked from either side. Food and drinks will be provided; donuts in the morning and Pat will cook up something for lunch. Everyone is welcome so bring a friend. Map in back of newsletter.

South/Central meeting (March 17, 2007) hosted by Gerald Franklin. Gerald's trade item is a wall hook. Lunch will be provided. A map is in the back of this newsletter

NW regional meeting (March 24, 2007) meeting will be hosted by Ron Lehenbauer at his shop is Waukomis. Ron has chosen a candleholder at the trade item. Lunch will be provided but help out with a side dish of some kind. At this meeting they will also be working to finish up some storage issues with the teaching trailer. If you want to help do any welding please bring your own helmet. The only one that Ron has is equipped with special magnifying lenses that may make is hard to see if not needed by the user. Map provided in this newsletter

April

South/Central meeting (April 21)

JC Banks will host this meeting at the OSU facility south of Altus on highway 283. It will be a repeat of the Poz Workshop that was to be held in January and rescheduled because of the bad weather. Lunch will be provided.

NE Regional meeting (open)

NW Regional meeting (April 28) The meeting will be hosted by Richard Hart, Enid, Ok. The Trade item is anything with a horseshoe. Directions in next month's newsletter.

May

NE Regional meeting (open)

......

South/Central meeting (May 19th) This meeting is hosted by Terry Jenkins and held in conjunction with the Tuttle Tractor show. There is no trade item and meals are on you own. This is an opportunity to sell some of your ironwork and demonstrate for the public. **NW Regional meeting** (May 26th) Hosted by Mike George, Alva Ok. The trade item is any flower other than a rose. Directions in May's newsletter.

\Rightarrow Don't forget to pay your dues \Leftarrow

2007 Demo request

Norman Medieval Faire

Mark you calendars now for the Medieval Faire. Steven Knisely has been demonstrating at this event for several years and is again the one to contact if you would like to help. Last year Donavan's Keep came and helped out and they kept forges going throughout the day for the many visitors to observe the type of blacksmithing that would have taken place during that time period. If you have never been, it is an experience. There is something going on all around you as well as an open market area to browse through.

The dates for the Medieval Faire are March 30-April 1 2007.

Rural Heritage Festival (Cherokee

Strip Museum) Date is April 28 from 9-3 For more information contact Jim Carothers.

Tuttle tractor show

This is a centennial event so this will be a good opportunity for members to show others what blacksmithing is about a to possibly sell some of your work. Terry Jenkins is also hosting the May meeting for the S/C region at this event. When it gets closer to time, get with Terry for any information you need.

The date for this event is May 19, 2007.

- Comanche Old West Fest. (June 9th) The festival will be held at Field of Dreams Park, which is located on the west side of town south of the public school buildings. The city of Comanche is also hosting the Oklahoma Freewheel bicycle rally. Anticipated crowd size is 1500. They would like as many blacksmiths to come and set us as possible. Good opportunity to sell you iron work and demonstrate to the public.
- Pawnee Bill Ranch Museum events: The Wild West Show dates are June 16, 23, and 30th. We have set the date for Heritage

Skills on October 13. We also have a blacksmithing workshop tentatively planned for May 12. I think that Brandon can teach this class on May 12, but we would love to have an additional person as well depending on the class size. The Centennial Wild West Show is anticipated to be a pretty big event –your group's involvement with our demonstrations on the hill is so important to us! We couldn't do it without you guys.

Sulphur tractor show

Sept. 15, 2007. Terry Jenkins is hosting a S/C regional meeting at this event. Here again is another opportunity to show the public what blacksmithing is and to sell some of your work.

"Watch for more events to come."

If you know of any events in your community let me know ASAP so they can be published in the newsletter and put on the website

North West Regional Meeting

The meeting was held at the shop of Lynn and Eileen Clowdus in Meno, Ok. It was a miserable windy day outside but just fine in the shop. Lynn and Eileen have a great shop with about every metal working tool a blacksmith would ever need. Lynn is really creative about getting his tools convenient and easy to use. All of his stuff works smooth and quiet, except for one really noisy roof turbine.

The turnout was disappointing; we only had about 12 people show up. However, all who were there, had a pretty good time. Lynn has lots of nice toys to try out. Everyone took advantage of that. As always, the food was really good and there was lots of it. If you didn't get foundered, it was your own fault.

The trade item was "Anything with a Heart". There were six very nice items made. Ron Lehenbauer, Lynn Clowdus, Richard Hart, John Burns, Leroy Haight and Mike George all made an item to trade.



Next months meeting is at Ron Lehenbauers shop in Waukomis, Ok. We are planning to work on the Teaching trailer.

It needs some material racks And equipment hold downs

devised on the inside. We may also look at ways to attach blowers directly to the forges rather than mounted on separate stands, as they are now. We need some sort of containers that will hold tongs and tools for each forge

station. We can color code the containers, as we have the forges. I think it will be easier to keep track of the tooling for each forge if every forge has it's own box. There may be a medium size army surplus box that will work well. Let Ron Lehenbauer or Mike George know if you think of something that might work and we'll try to have it on hand.

Please mark your calendars and come help out. That's Saturday March 24th. Anyone who can bring a 110-volt wire welder and/or a small angle grinder, please do so. We will need to weld some brackets to the inside of the trailer. Thanks.....Mike George

NorthEast regional meeting at Gary Glodens Scenes from the meeting



There is no meeting scheduled for the NE region. If you would like to host a meeting please let me know so I can get the word out. We need to know at least 30 days in advance to get the information in the newsletter.



A word from the President

Saltfork members:

2007, Oklahoma's Centennial Year, is starting off great for us. We've already had several good wellattended, regional meetings.

I am encouraged that at each meeting I attend I find a few new faces and more interest in smithing and other crafts. There are a lot of talented folks in the Saltfork organization. Our website is now operational again; J.C. Banks has gotten this major task under control. The Bill Epps' workshop has full registration; plans for the Annual Conference are coming along nicely. I think we can look forward to a full plate of regional meetings, public demonstrations, and fun all year.

Since we are pretty busy and some new folks are on hand at our meetings, I encourage you to bring a nametag to the Saltfork meetings. The meeting host could provide nametags, but the host really has enough to do just having the meeting. Name tags will help us get to know one another better and help to make the new people feel more at ease.

March is dues month. Don't just assume that we are going to see your new address, phone number, etc. on your check. Please make sure your fill out a new Membership Application form and send it in with your dues payment to Mike in Alva. If you have a new e-mail address or want to be on the Saltfork E-List let us know. Out of 120 or so names on our present E-List; about 20-30 are not current.

Safety Glasses –bring them to the meetings and demonstrations; wear them. We have been pretty lucky lately in protecting our eyes and possibly those of an on-looker.

And finally to all of you that are new to smithing;

There are only 3 things that you will need to know to be a blacksmith 1) Get it HOT, 2) Hit it Hard, 3Quit when it's done (Per Vance Baker instructor at the John C. Campbell Folk school).

For Sale:

USA Dealer for Refflinghaus Anvils, 77 to 1250 Lb. European 2 horns with or without upsetting block & side shelf. Over 100 sizes and styles available.

Guaranteed face @ HRC59 See @ Shady Grove Blacksmith Shop, www.blksmth.com

Phone 308-384-1088

Dick Nietfeld, member SCABA Press Release

Forging on the river, the annual conference put on by the River Bluff Forge Council, is happening on the grounds of the National Ornamental Metal Museum March 23,24, & 25, 2007. The forge council is proud to announce Mark Aspery, Jeffrey Funk and Daniel Miller as its demonstrators for 2007. Tickets for this event are \$70.00 if purchased by 3/12/07 and \$80.00 if purchased after 3/12/07, and include lunch on Saturday and Sunday. As usually, the organization will offer one free admission to every ABANA affiliate chapter. For more information please see www.rbfcmempis.com, or contact Steven Cuzzilla Jim Carothers

(President) at 901-774-6380 Tuesday; through Saturday 9-5 or Bob Rogers (Treasurer) 901-278-7826

Day light saving time

Daylight Saving Time (DST) will be changing this year. Congress as part of the Energy Policy Act of 2005 approved this change. This means we spring forward an hour on March 11 this year, three weeks earlier than in the past and 10 days before the official start of spring. As the other end, clocks will fall back an hour the first Sunday in November, a week later than usual.

Because of this change, there may be certain electronic and computer systems affected. If you would like to see what you need to do for your home pc, Microsoft has set up a Daylight Saving Time Help and Support Center website.

Don't forget to pay your dues. Don't forget to pay your dues. Don't forget to pay your dues.

South/Central regional meeting

The day started out on the cool side but warmed up to about 70 degrees. We had 26 folks show up for the meeting with 3 forges going all day. Charlie Groom was making a stylized dragonhead. Bill Davis and Jim Carothers helped a new member with some salt spoons and horse heads. J.C.Banks brought the tools needed to make POZ tongs and explained how they worked and will be making them at the next meeting at his place. Some nice tongs! After a chili and fixings dinner more forging and visiting with friends took place until time to leave that evening. I thank everyone that came and made it a Good Day! Terry Jenkins



The trade item was a book scraper and you can see there was several different styles brought to

the meeting.

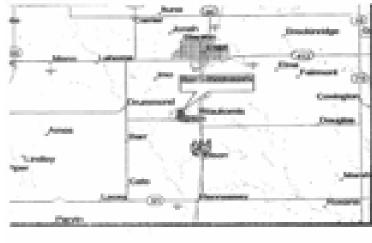


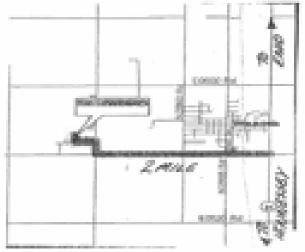


Next South/Central meeting will be at Gerald Franklins place. See you there.



Here is a Map to Ron Lehenbauers place. See you at the NW Regional meeting on March 24th.







BANA Business Affiliates Resources M

the news

February 17, 2007

Updated President's Message - 2008 Conference

Whoever said "the more things change ... the more they stay the same" doesn't know the plights of non-profit organizations. Because what I want to talk about is this - ABANA must change its focus to be relevant for another 34 years. ABANA has come to that fork in the road - where do we go from here? Or as Yogi Berra would say - "When you come to a fork in the road, take it." We are taking it, grasping it and coming up with some difficult decisions.

ARAMA Star

ABANA has been producing conferences every other year for decades now. Well the time has come to reevaluate how we do these events. We, the ABANA Board, have decided not to have a conference for 2008. This decision did not come overnight. After months of discussions and negotiating a formal motion was made on February 9 "that ABANA not have its biennial conference in 2008." On February 13, the motion passed by a vote of 15-0.

As painful as this decision was I know it cannot compare to the disappointment of individuals of the Northeast Blacksmith Association (NBA). Since the Fall of 2004 the NBA put a great deal of time and energy into the possibility of having the conference at the State University of New York at New Paltz. Jonathan Nedbor and the Steering Committee of NBA are to be commended for all the work they have done.

So why aren't we having a Conference? What's the deal? Is ABANA going bankrupt? Let me start by answering the last question first – NO. Though I wish the financial situation were stronger, we are not going bankrupt. To put things in a simple nutshell here is a quick summary of the conferences. They have become too expensive. They cost hundreds of thousands of dollars, which is too much! That doesn't even include the thousands of hours from all of the volunteers. For many years ABANA has supplemented its budget by living off the profit from previous Conferences. We can no longer do that. The Seattle Conference was not the financial success of previous Conferences. It probably lost money. We still do not know the final tally, because there is an outstanding invoice from the

http://www.abana.org/cgi-bin/whatsnew/wnnews.cgi?v=news&c=Latest_News&id=02172... 2/26/2007

University of Washington. When we do know the accounting figures, they will be posted on the ABANA website.

So why no Conference.

First there is the Money -

The costs to put on a Conference have skyrocketed to somewhere in the vicinity of \$400,000. With those figures the average conference expense including transportation would be in the \$1,000 per person range. The majority of our members cannot afford to pay that. Of course we all agree that costs must be trimmed. We need to look at other locations such as fairgrounds. The college campus environment has gotten too expensive. The number of demonstrators has gone through the roof.

Second there is the Conference Chair -

Every Conference needs to have someone in charge to do the negotiations, troubleshoot, make decisions, etc. This is a fulltime job! Past Chairs who have held this position have burned out – just ask Dave Koenig and Bill Callaway. And did I mention that this job pays nothing?! No one wanted to step up and be Chairman for the 2008 Conference.

Third there is the Membership -

The membership has declined in recent months. A year ago the number totaled 4815. Today it is 4468. Our budget figures are based on a membership of approximately 5000. Without that number there would be practically no funds to pay for seed money or pre-conference expenses. Another factor to consider regarding membership is the number of attendees to our biennial Conferences. Seattle had 575 paid attendees, which equates to less than 14% of our membership. This has been a consistent percentage over the last several Conferences. That low figure is another indication that we are definitely not meeting the needs of our members.

Fourth there is the Central Office -

LeeAnn Mitchell performed many duties on the three previous conferences – La Crosse, Richmond, and Seattle. She worked tirelessly at each of these events putting in many hours of "volunteer" work. Much was asked of her and she did it – beautifully. There is new a Central Office Administrator, Heather Hutton of Knoxville, Tennessee. She has many strengths and will be a valuable asset to ABANA, but her experience in working with large conferences has not been tested. Without a Conference Chair this would be an impossible task for the new Central Office.

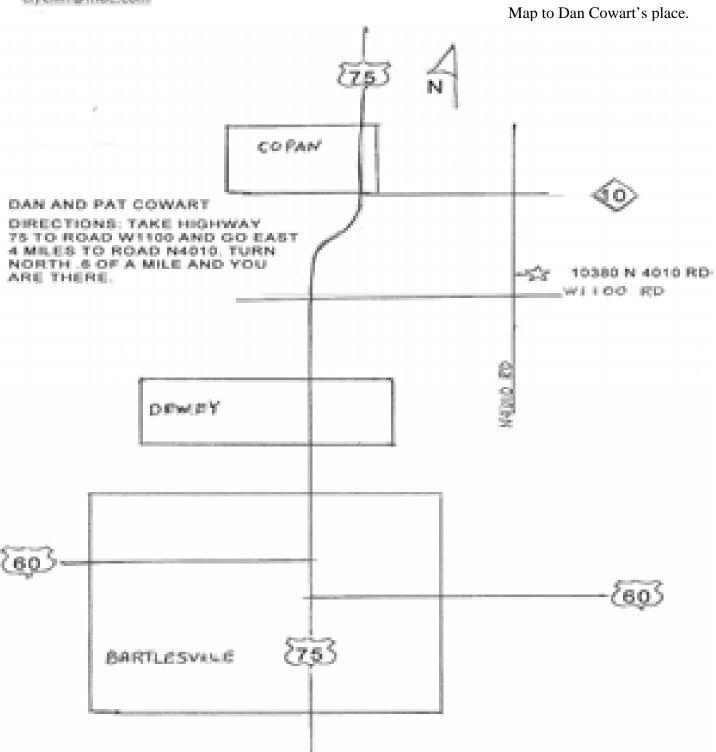
So where do we go from here? This is a question that I asked in my message to the affiliates. I know that many of you like me look forward to getting together with old friends. For that reason alone the idea of not having the Conference will be a great disappointment. The first ABANA Conference I attended was Birmingham in 1988 – Sloss Furnace. The sharing and

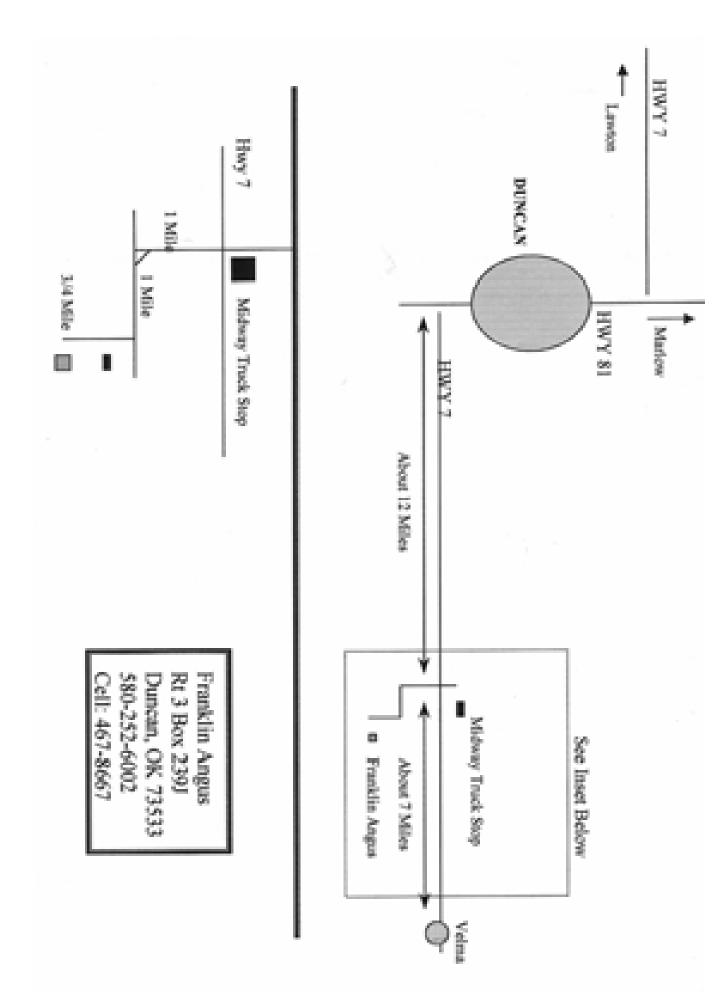
http://www.abana.org/cgi-bin/whatsnew/wnnews.cgi?v=news&c=Latest_News&id=02172... 2/26/2007

camaraderie alone won me over. There will be other Conferences, but we need a new model. I want to continue this dialog in future letters. Please let me know your thoughts. ALL suggestions are germane. There are no stupid ideas.

The more things change ... the more we need to change ...

Clare Yellin, ABANA President clyellin@mac.com





David Seigrist attends John C. Campbell Folk School

Recently I was fortunate enough to attend the John C. Campbell Folk School in Brasstown, NC. The Saltfork Craftsmen, you guys, helped with a scholarship for which I am grateful. The class was Traditional Joinery and held from January 7th – 13th. Tal Harris, our 2006 Conference Demonstrator, was the Instructor and Judy Berger assisted.

Before going to school you need to call or email your instructor to discuss the grille you're making, special tools required, scope of project, level of difficulty, etc. To save time in class, Tal said to go ahead and texture the surface and break the corners on all metal before coming. If you're going to make more than one grille of the same pattern get a sheet of steel and scribe the lines on it so you can lay your hot metal on the pattern and your lines will not smudge or disappear. This pattern can be kept for later use. Soapstone and silver pencil are too wide for precision work. You can chalk or silver the rough but for repeated or precise work use a scribe. It really depends on how detailed and exact it has to be. I drew my lines with a silver pencil at home so Tal could verify before they were scribed.

This was my first trip to the School and for those who haven't been it's nestled away in the mountains of North Carolina just on the other side of the Nantahala National Forest. From Hollis, OK to Brasstown is about a 19 hour drive. I stayed with some friends in Nashville Saturday evening and drove to Brasstown on Sunday.

There are several buildings that comprise the school campus, many workshop areas, lodging, dining facility, craft shop with a bookstore, and a community center.

After checking in and throwing my bags on the bed I went down stairs to the Community Center for the welcome to JCCF School orientation. It was also the last time I saw the lights on in the room until Friday. It's well known at the school that blacksmiths come in late and leave early, my average time getting back to the room was 10:30 PM. As a matter of fact, I didn't even know whom the guy sleeping across from me was until Friday evening when I walked in and the light was on. "Oh so you sleep there, I've seen you around but didn't know you stayed here." Lodging for me was in the Keith

House, the same building as the admin offices and community center. Since it's an older building the floors squeak and whoever comes and goes can't help but make noise. Between the early risers and those who come in late it's a pretty mutual understanding everyone is trying to be quiet but it just can't be helped. We all got along just fine.

Following orientation was a family style dinner and then it was down to the Francis Whitaker Blacksmith Shop about a ¹/₂ mile down the road.



When you go into the blacksmith shop, find a forge station, set your anvil direction and height, and write your name on the side draft hood.

The height is made adjustable by 2"x8" blocks under the big block of wood the anvil sits on. You can add or take away to get the correct height. Each station consisted of a forge

with a side draft hood and lever controlled air supply, fire tools, anvil, post vice with a small shelf attached, coal and water buckets, and an ash dump We went over introductions and some of the students were Mark and pan. Mindy Gardner www.floodplainforge.com who are also instructors, Rick Trahan– The only John Deere Blacksmith

www.deere.com/en US/attractions/historicsite/blacksmith.html, Doug from







Canada, many from Illinois, one from California, and of course one from the cultural center of the universe, the



great state of Oklahoma. There were some who had many years experience and just two with less than two years experience. After the intros we discussed shop safety, eye protection at all times, hearing protection while hammering, etc If iron is in the vice, on the anvil, or on the floor it's considered hot. If it's on the table it's not. If it's on the table and hot write, "HOT" on it. The shop only has to operate until suppertime but most instructors keep it open until 9 or later depending on the work in progress and seriousness of the students.

The shop is equipped with a very nice

tool room, trip hammers, treadle hammer, belt sander, band saw, torch, wall full of examples, steel supply barn with a large selection of mild steel sizes you pay for by the foot, with a chop saw and grinder, and in a separate building a welder, wire wheel buffer, and a grinder.

Tal then looked at everyone's drawings, gave advice, and encouraged those who didn't have an idea to think of one by tomorrow.



Settling in at the shop I set out to scribe my pattern but didn't know exactly where to start. What part of the square grille should be scribed first? Judy said to start at the far left inside of the frame and make all measurements from that scribed line.



Every morning at 7:45 JCCF has "Morning Song" for anyone who would like to listen in. Monday they tell about the history of the school and it's progression to where it is today. On Tuesday J.D. Robinson sang a few folk songs and told a funny story. His final song was "Momma's not dead she's just playing possum." Wednesday a violinist played a nice medley of tunes. Thursday and Friday I have no idea, I was in the shop.

In the shop Tal demonstrated making a punch for those who used rivets. During the week he not only demonstrated the joinery technique but also tool making for the joinery preparation. Some of the smiths from Illinois brought in their own tools, which took up several trunks. Tal and Judy both encouraged note taking

to document your process and what works and what doesn't work. That way, later you can review your notes when making the grille again or a similar process instead of reinventing the wheel. The demos were conducted depending on the needs of the students, not a demo and then you repeat. I believe that was because there were mostly experienced blacksmiths in the class. Later he and Judy also demonstrated or coached forge welding, forge welding a ring, forge welding a frame, drop tongs forge weld, making drifts, offsetting, scrolls, scroll jig, collars, collar tooling, and math formulas for collaring of standard and odd shapes. During the class Tal commented he prepared for several months making all the tooling needed for Francis' last 2-week class at JCCF.



After Tal's punch making demo my first order of business was to burn 3 out of 4 of my $1\frac{1}{2}$ " x $\frac{1}{2}$ ' flat bars and spend extra time texturing and breaking the corners on 3 new ones. The bars were pitted in a small area that I didn't catch. Once the bars were ready they were offset, and punched. Now the frame was ready so I made 7 rivets for the four corners. Rivet prep,





Only one ¹/₂" rivet was needed for

each corner but I made 3 that had off center heads. As I was getting ready to throw them away Tal said to keep them in case I ever had a hole slightly off center. I could put those rivets in and just turn them until it appeared the hole was centered on the joint.

Next phase of the grille was to slit and drift all 16 holes for the 4 vertical bars.

In many of Tal's European pictures of ironwork the pass through weren't square but square with small tears at the ends. He believed it was from wrought iron tearing as the drift was passed through. Since my grille

is a copy of one Schraum I split end pass slit chisels and through, ¹/₂" hole oversized ¹/₂" process Tal square pass square, hammer making a square **steps total**. square drifts.



upsetting, forming the head, and



cutting it off.





made by decided to do

throughs. After experimenting with different sized drifts I finally figured out to make that kind of pass in a $\frac{1}{2}$ " bar, you needed a $\frac{3}{4}$ " hot slit chisel and an square drift. The drift is oversized by 1/16". The demonstrated at the state conference, which made a through was: slit, upset, drift round, upset, drift on the side to square up the outside of the hole - pass thru that is square shaped on the outside, **6** Tools used were 7/8" slit, $\frac{1}{2}$ " oversized round and

To get the split end pass through effect you: slit and drift square, **2 steps**. I told Tal "Hey we found a new way of making pass throughs." He said "Probably not. Anything we discover is just something that was done by the old Master Smiths and forgotten in history. So we are really discovering how they did it long ago." While doing the pass throughs I didn't stop to take pictures because we were all hurrying up to get as much done as possible. I'll go to my shop and take some photos to be included in a future newsletter.

Since 16 pass throughs are needed I asked Judy what kind of tolerance did I have from pass thru to pass thru. Each interior square is 4" x 4". She allowed a variance of $1/64^{th}$ of an inch; Tal was a little more generous



with 1/16th of an inch. That's good because 1/64" is pretty hard to get. Also found out there's not a measurement of "one tick mark on the ruler" it's either 1/8", 1/16", 1/32", or 1/64". If you say it's just a tick mark, Tal will look at you with an mmmmmmmm no shake of his head and say, "How wide exactly is it?" You can make adjustments if your pass throughs don't line up by drawing or upsetting the bar between the holes. Unless you have a torch this can be a lengthy process. Not only do your pass throughs have to line up but also your bar cannot be twisted, another problem, or bent. Since this was a school I decided to not be narrow minded and give all of my bars multiple problems by combining pass throughs not lined up with twisted, and bent bars to get the full benefit of the instructors guidance. Sounds easy huh?

Tal told us "When Francis heard a hammer hit cold metal, without ever looking up he would yell "GET IT HOT!" and everyone would wonder "Is he yelling at me?" and all irons go back into the fire." To Francis metal was hot when it sweats.

Thursday and Friday I learned the importance of a story bar. A story bar/stick is a bar with measurements marked so when you move metal you don't have to measure with your ruler to see if it's right, you're losing heat, instead you hold it up against your story bar to see if it's been drawn out, bent, upset, etc enough. This way you can quickly go back to moving metal if needed. It's very helpful for drawing out the ends of scrolls. After making a scroll jig and getting a few practice scrolls made it was time to start cleaning up the shop. Yes, I'd been there a week already. The scrolls, collars, and rings would have to be done at home. I had only swung a hammer for five days, in the end my hands hurt with every swing of the hammer and my feet hurt with every step...... but man WHAT A TIME!!! Friday afternoon everyone takes their work to the community center to show what they've been doing. Since there are many different classes you get to see quite a few nice projects. There was everything from blacksmithing, painting, marbling, weaving, jewelry making, music, glazing, wood carving, twig furniture, doll making, etc. Take a look at their website www.folkschool.org and see the myriad of classes offered and their schedule.

Looking back what would I do different: 1) Make a smaller grille with fewer pass throughs 2) Practice daily on joinery techniques until perfected under watchful eye of instructor. For instance make various size rivets in the AM, square corners in the afternoon, collars in the evening, and forge welding all day. 4) Use trip and treadle hammer to see how they work and which one would be my next investment 5) Make working copies of many different jigs available at the school, scroll, quatrefoil, stakes, etc. 6) When doing multiple pass throughs have extra bar on each end so instead of spending extra time being exact you can just cut off the extra when done. 7) Save the surface prep for home.

Finally, I'm grateful to all the Saltfork Craftsmen for the scholarship and look forward to sharing my knowledge with you in the future. The grille when completed will be put in the 2007 Saltfork Conference Auction. If you have any questions please email or talk to me at the next meeting. <u>Dseigrist2004@yahoo.com</u> Take care and I'll meet you at the forge.

David Seigrist

\$189gas\$2.15/gal25mpg2,200 miles\$485tuition\$343room and board\$50on the road meals\$30metal at school\$1097total

\$800 Saltfork Scholarship

No hotel expense for 2 nights, stayed with friends

If you're thinking about going, be sure to add additional cost for hotel (x 2 nights) and coffee (???)



Ē,

÷

Steps to follow:

- e. journ mydery metal. Yw wil and them or hur pipers of horses metal that you, as its backer, can positively identify him an a has supprised.
- (1) wought into fluctu store, ensembled into work[(2) minimum and fusion, tubin unmultip (2) high-good and fait table (4) carbon tool and fluences, charable (5) for additional manufact, and a local store jurit are manufacturing facility, for a core jurit new you, call the leating of Score Respiring Induction at 140-357-3888. ŝ, 12 No and
- pe, ange enseigt to produce at head \$2000 surface heat per minute. Gatalate surface heat per minute in 14th analy hast a hand-hold or stationery do grader (not a Donne) hum a tool metal store at a cost of store SD, hos will probably need to hop a prindey when (as amadment) at a cost of store SD, hop a when

2

Caution: Do not around maximum room arounded 87M racing for grinding advect ashected.)

- Deck the makets into anal goaps of three to the makets
- Now sen they embersted such if the six projection to be observed and recorded First not the spark identification tables on the billowing page. Database for documents to madents, he documents contain spark properties for 11 deal materials. Explain to madents, how the sparks are classified
- Cream that all stadems have adopted ups, has and hand protection. Have then mixed back for using and up all protect can use the sparts.
- in such a way that madents will not be also to identify them by spiral) Secon wait of the rightry mutal in a vice and party spoty the pinder. Passe between such application to also with market group time to mared the party properties. Dis right consider consuming the samples
- 24 Data the groups have recorded the projection of each piece of metal, they should also be a formed and any standard and the standard an
- Mar at youp here coupled their terms and contrasts destination of the spheric match, down the quest properties of such metal one by one. Name a sponspream from such proop option first proop) advancement, devises
- 严 When each group has conventined to an identification, moved the actual identity of the test sample

í with doctain on the role that weight

Analysis:

The basels of this service lies in the process of scienterion budgets have to compare white difference in spark stream, to record properties of model residues a spark stream, he or she is indicing at six different properties. Since attretion to detail is memory for accords result. ŝ stream and to use their month to draw conclusion. Each time a

Austentic Maaganese Steel	High-Speed Steel	Annealed Malleable Iron	White Cast Iron	Gray Cast Iron	Carbon Tool Steel	Wrought Iron	Material
A AND A					A		Spark Illustration

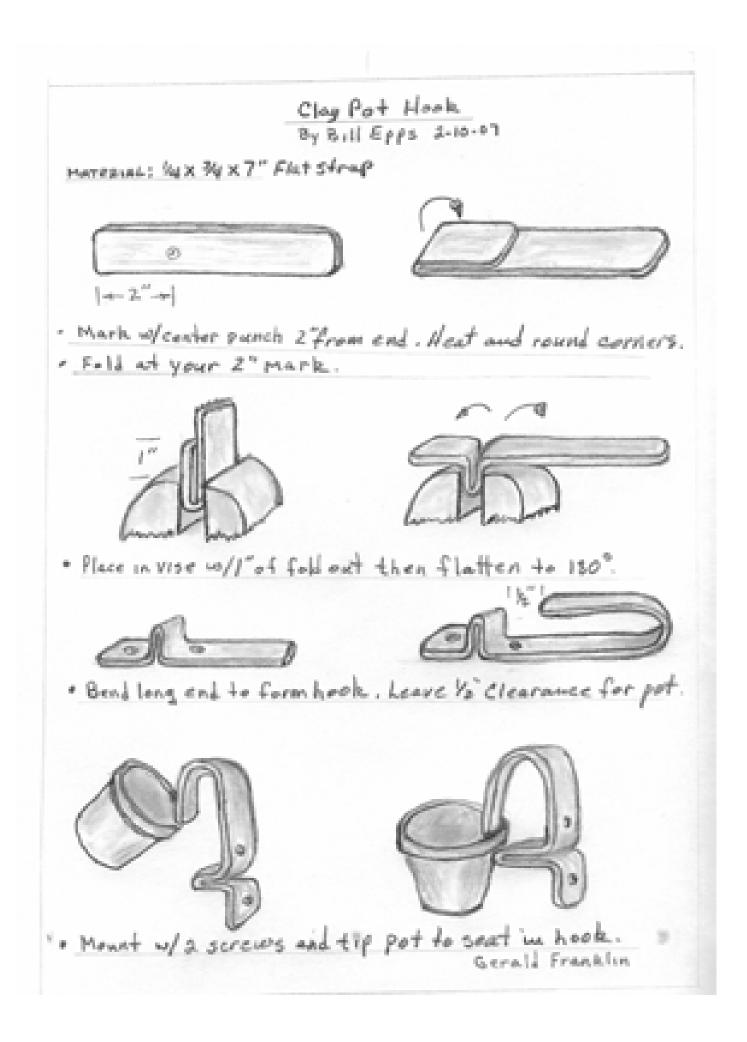
Copper, Brass, Aluminum	Nickel	Centented Tungsten Carbide	Stellite	Tungsten-Chromium Die Steel	Stainless Steel	Material
	*	4	4	A		Spark Illustration

Spark Identification Illustrations

7

ŝ,

Copper, Bront Atomican	Nati	Consolid Tangsion Consider	Sudia	Tangatan Chronian Die Staal	Stainbern Steel	Autoritic Maqueon Stud	High-Speed Steel	Associated Muthewide Trees	with Carlins	Grep Cast Irea	Carbos Tool Stord	Winneght Irea	Material Type	
New	May soul	Barredy and	Not and	Soul	Modeum	Miniarwally Serger	Send	Molinet	pros Gip,	Seal	Mediatedy large	ų	Volume of Second	-
New	8	2	5	з	8	8	8	8	8	tr	ы	8	Adata Longh d'Anne Million	8
New	Owen	Light-sough	Onege	Red	law	W.Ma	Rot	Ĩ	Red	Rel	Wite	Star	Culor of Steams Charles Wheel	Spark Testing
New	Omage	office split-	Omp	Sam	NUN	White	Steer	No.	liner	Staw	NUN	WAR	Color of Secondar New Field New Woman	Identification Table
Ĩ	Your	None	Nor	Many	Moderne	Mary	Extends for	Mary	Îm	Steep	Annu Ann,	Very See	1	n Table
New	Note	-		Fin, repeating	licited	First Name	Perfand	Fino, representa	First, repeating	First, repeating	First, reporting	Period	Nature of Nguets	
Nying photosy, especialistic, care	Print	Mining, such defiling and methol contring	Cart gips volves and pumps for citizetize multiments in chemical plants	Engine veloce, gas burrel lasers and citing, daw and punches for anot materials	Costing strends and farmer, fatterers, desmini, banks, mainteries and percolacities of opplycement	Rational switches, and crusters, grinding mith	Dell Nn	Coax, solvened (site), connecting excl. differential coars, storing per licentup, fleeper, per filterp and solver ====================================	Rada used for milling and	Auto-cylinder Woolto and Inaely, onedicares, oranizately, busin-draws, oranizately, pays, anto-exit isounotive cantings	Names, dist, day, dala, raties, tapa and wood-rating tools	Staphenikling, Sems experiment and origination work	tudfie	10





Artist-Blacksmith Association http://www.saltforkcraftsmen.org

Special Blacksmithing Meeting Notice May 5th South East Oklahoma Area

The Saltfork Craftsmen ABA will hold a special one-day meeting on Saturday, May 5th in Paris, TX at the shop of James Allcorn -- Bois D'Arc Forge Blacksmith Shop is located at 33 1st Street NE. Look for the red and white brick building. Note that 1st Street NE is a

one-way street running South.

The main purpose for this meeting is to see if there are enough S.E. Oklahoma / N.E. Texas people and interest in the Saltfork organization and blacksmithing to create a "Southeast Region" with regularly scheduled meetings on the first Saturday of the month.

Plan to arrive around 9 AM; a catered barbeque lunch will be served. Bring your portable gas or coal forge, tools, and scrap steel for a day of fun, hospitality, and fellowship. Tailgate sales of tools and equipment are encouraged.

The trade item is anything made from a horseshoe or part of a horseshoe.

If you are interested in blacksmithing but do not have smithing tools, join us anyway. We'll find a forge and a mentor for you to connect with.

Let us know if you are planning to come to this meeting so that we can make the appropriate plans – such as enough lunch for all...

For more information contact: James Allcorn 903-517-1667 cell Jim Carothers 580-336-9213 Saltfork Pres. (2007)

jallcorn@suddenlink.net frontiershop@wildblue.net

Google or other on-line map: <u>33 1st St NE, Paris, TX 75460</u>

North Texas meeting

Some of us hold double memberships, meaning we are also members of other blacksmithing groups. Bill and Gerald Franklin as well as I are members of the North Texas Blacksmith Association. We attended one of their meetings. To say the least, their meetings are different from ours. Where ours are more of a get-to-gather with lots of food and forging, there are usually held for business purposes. It is a rare occasion if you see anyone doing any forging. I'm not saying that they don't have forgings at their meetings its just that its not a every meeting occurrence like at ours. At some of their meeting they have someone come in to teach the groups something. It might be about welders or other equipment used by metal workers.

At this meeting they were welding in the frame for a new door in a new shop. It was too cold for me to stand around watching them weld when I could go inside, drink coffee and watch Jim White and Bill Epps forge. Bill Epps showed me how to make a flowerpot holder. Gerald took notes and drew up the instructions that are provided in this newsletter. This is a quick and useful piece for public

demonstrations. Jim White was also doing some forging for the watchers but I didn't get a chance to see what he was working on.

die, 5231.





Terry Farquhar was getting advise on how to making dinner bells. He does some public demonstrations in Texas and they are good

sellers.

Attention: Open meeting dates

South/Central Region North East Region

- Gaussily Western Diad (based pump) on factory stand. New July. S200.
- Other power threader, better, bett S/W sq. cold. Better, U/W and to S/W and Reep mild. Sprints: 2 3/47, 57, 97, 107, 107, 207, 52,254.

FOR SALE

Get RINGE (Sectory model fire loss 7's 22 1/ T1.7 as natural per sel regulater and

· Gaugian large bloom. Read crask an factory can iron steed. Hisbory spiral per

EQUIPMENT IS ALL IN EXCELLENT REMAINS-CONDITION, PAINTED AND READY TO USA.

Complete law shell with any proset. 40-36. Parfect prove humaner:

Sarples (Resultes) hand cheer is/ stol, with it labeles, 5850.

Ourspise policher/grindler as pedientel stand.

pipe hostop and rheaster central, \$2,500.

- 2/8' Adapted '97' with school and geinding store.
- Complex No. 201 per drift. Two quest-and externet: freed. Quick-adjusted in trails with original quesk. No. 24 Jacobs golds adjusted in check 47 - 1/27 reports;
- 1.3/3° lise shaft is 14° long with 3 factory reach hanger feedbats, of basked up to shown oppiperant. All new in 1952 and used in ferm Mackarath and welding shop settl 1993. Used in cealt and heing Sixtury shop to present. All basked up and rearring, in reconfact condition, factor flat helts, beaux of new Hilippter feelt splicing, extremere line sheft, wood palleys, and not iron palleys. Set of dark policing wheels ceal best of gett.
 Braw spin 3 by 220x 5.7, meter with mericael solth, wires, and connections. Latt of
- New Opic 2 by 2200 S.F. Natar with another solution, were, and another offset items that pe with fine shelly, the many its list. All for \$716,508.

Can deliver and help set up Im White, PO Bas 1249, Mansheld, TX 74063 • Ph: 817/329-5297 North West Region

October 2th April 14th May 12th June 9th July 14th Aug 11th Oct. (Conference) Nov 10th Dec 8th July 28th Aug 25th Sept. 22nd Oct. 27th Nov 24th Dec 22nd

Help us fill these meeting dates. For the Northwest region please contact Mike George if you wish to host a meeting. South/Central or North East region please contact Diana Davis. Contact information can be found in the list of officers/assignments section of this newsletter. Editor